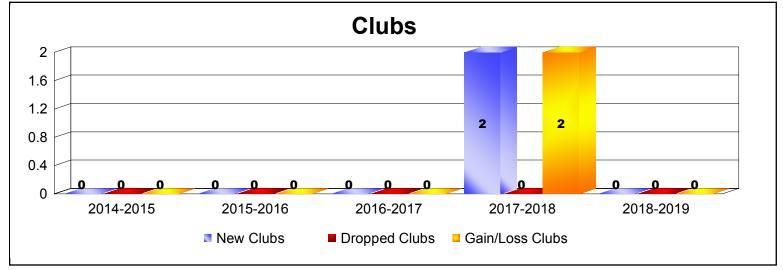
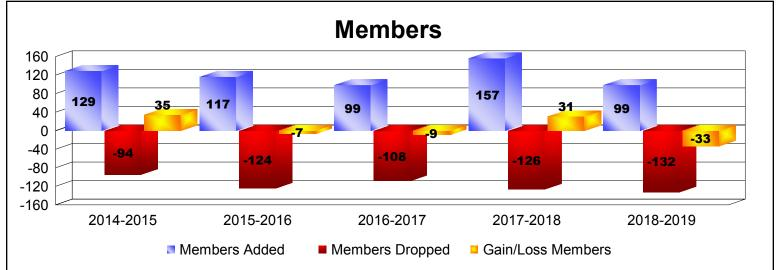
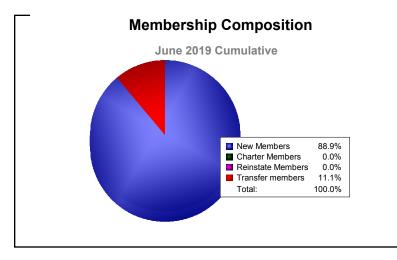
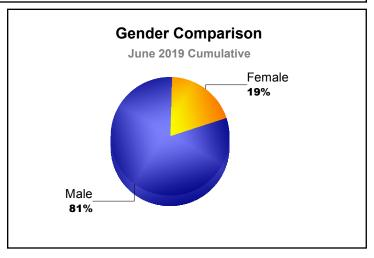
District 111RS As of June 2019 Cumulative

Year	New Clubs	Dropped Clubs	Gain/ Loss Clubs	New Members	Charter Members	Reinstate Members	Transfer Members	Total Member Added	Total Members Dropped	Gain/ Loss Members
2014-2015	0	0	0	119	0	3	7	129	-94	35
2015-2016	0	0	0	107	0	1	9	117	-124	-7
2016-2017	0	0	0	88	0	3	8	99	-108	-9
2017-2018	2	0	2	97	46	5	9	157	-126	31
2018-2019	0	0	0	88	0	0	11	99	-132	-33
Average	0	0	0	100	9	2	9	120	-117	3









MBR0065 Page 1 of 1 10/3/2019 3:09:52PM